# **Ornamental Water Features**

## Nozzle & Accessories



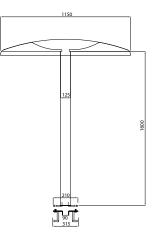
#### Mushroom Umbrella water feature

Base of umbrella made in AISI 316 and top canopy in polyester fiberglass with a polished finish (colour selection of top canopy upon choice). Mushroom water feature made of two parts: the base and the canopy. The base height will be determined by the diameter of the canopy. Our standard model base and canopy as given, special size upon request.

### **Specifications**

- Anchor included
- Connection female 2 1/2"
- Water flow: 34 m³/h
- Recommended pump: 2.2 kW

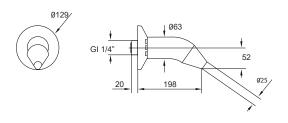
Code	Description	Weight
		(kg)
012997	Mushroom Waterfall w/ canopy polyester	40





### Circular Nozzle

AISI 316 stainless steel. Female connection of 1 1/4". Recommended pump 0.55 kW

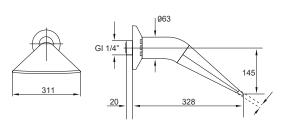


Code	Flow rate	Weight	Volume
AISI 316	(m³/h)	(kg)	(m³)
14200034	12	0.8	0.005



### Flat Nozzle

AISI 316 stainless steel. Female connection of 1 1/4". Recommended pump 0.75 kW



Code	Flow rate	Weight	Volume
AISI 316	(m³/h)	(kg)	(m³)
14200035	20	2.10	0.04